

Grade 9: End of Semester 2 Exams Required Material 2023 - 2024

<u>Grade 9 - ENGLISH</u>		
Unseen Reading Comprehension:	• An unseen passage with comprehension questions that are suitable for your grade-level. (For Practice, you may answer several reading activities on Achieve 3000).	
Literature and Vocabulary:	 Unusual Normality, a story by Ishmael Baeh, pages 112 to 127. -Analyze Purpose and Message -Analyze Voice and Tone Vocabulary: rehabilitation, counterparts, stereotypes, naive, tatter 	
Grammar:	 Adverbs: Grammar Practice Book: Exercises 17 and 19 Prepositions: Grammar Practice Book: Exercises 21 and 22 	
Writing Skills:	 Descriptive Writing: Introduction: Begin with a captivating hook statement. Follow with a clear statement outlining the main focus. <u>3 Body Paragraphs</u>: Start each with a topic sentence. Use sensory details, vivid words, precise adjectives, and figurative language. Support descriptions with examples. Transition smoothly between paragraphs. <u>Conclusion</u>: Restate your thesis statement. End with a closing statement that reinforces the significance of the topic. Word Count: 200-250 Note: Revise carefully for grammar and mechanics. 	
 Platforms for Resources: HMH: <u>https://www.hmhco.com/ui/login</u> Canvas: <u>https://gis-ae.instructure.com/login/canvas</u> 		

Important Note:

Refer to the presentations and resources on Canvas for all included material, as well as all • the Exit Tickets, homework, and tasks on MS Teams.



<u>Grade 9 – ALGEBRA 1</u>

Chapter/Module	Section Number and Name	Pages
Module 17:	Lesson 17.1: Solve Quadratic Equations by Graphing Worksheet A: Find out the relation among the vertex form, the standard form, and the x-intercepts form of quadratic equations.	431 to 438
Use Graphing and Factoring to Solve	Lesson 17.2: Solve Quadratic Equation of the Form $x^2 + bx + c$ by Factoring	439 to 446
Quadratic Equations	Lesson 17.3: Solve Quadratic Equation of the Form $ax^2 + bx + c$ by Factoring	447 to 454
	Lesson 17.4: Solve Quadratic Equation Using Special Product Patterns	455 to 462
<u>Module 18</u> : Use Square Roots to	Lesson 18.2: Solve Quadratic Equations by Completing the Square Worksheet B: Solving using square roots.	475 to 482
Solve Quadratic	Lesson 18.3: Use the Quadratic Formula to Solve Equations	483 to 490
Equations	Lesson 18.4: Choose a Method for Solving Quadratic Equations	491 to 496

<u>Note:</u>

- All the PowerPoint Presentations are on Canvas site.
- Study from your HMH Textbook, Worksheets, PowerPoint Presentations and Notebooks.
- The worksheets that are highlighted in red are as important as the lessons mentioned in the table above.

Links: All the links are provided on Canvas under each module.

<u>Grade 9 – Moral Social Cultural Studies</u>		
Unit	Lesson	Pages
Unit 4: What Should be Preserved and How?	Lesson 5: What am I Supposed to Do to Keep my Heritage?	47 to 50
<u>Unit 5:</u> Government, Authority & Judiciary System in UAE	Lesson 1: Exploring the UAE Constitution and Understanding the Government System in the UAE.	57 to 60
<u>Unit 6:</u> Development Leading up to Founding of the UAE	Lesson 4: The Trucial States Leading up to Nationalization	125, 126, 134 & 135 PowerPoint Presentation

Note:

Students are requested to refer to their Canvas site, MS Teams, textbook, presentations, videos as well as revise all related content: classwork, worksheets, case study, exit tickets, and drop quiz.



<u>Grade 9 – World History</u>		
Chapter	Lesson	Pages
	Lesson 2: World War II Begins	3 & 4
Chapter 25:	Lesson 3: Allies win the War	4 & 5
World War II and the Cold War	Lesson 4: The Cold War	PowerPoint Presentation

• <u>Note</u>:

Students are requested to refer to the Canvas site and MS Teams, online textbook, presentations, videos as well as revise all related content: classwork, worksheets, exit tickets and drop quiz.

Grade 9 – INTEGRATED SCIENCES I

Chapter	Lesson	Canvas Modules
Chapter 3	3.3 Counting Atoms	
Chapter 6	6.1 Introduction to Chemical Bonding	
Chapter 7	7.1 Chemical names and Formulas	All Related
	3.1 Cell Theory	Modules on
Chantor 2	3.3 Cell Membrane	canvas
Chapter 3	3.4 Diffusion and Osmosis	
	3.5 Active Transport, Endocytosis and Exocytosis	
Chapter F	5.1 The Cell Cycle	
Chapter 5	5.2 Mitosis and Cytokinesis	
Worksheets	All <u>Related</u> worksheets on Classkick.	
MAP Worksheets	Practice sheets on classkick from pages 56 to 63	
Make sure you study the scientific method + notes + answerKeys + power points on Canvas.		



Grade 9 – LITERATURE IN CINEMA

Chapter / Topic	Skills / Key Terms
Cinematography Techniques and Devices	 Types of Shots: long, establishing, close-up, medium Focus: soft, rack, deep Camera Angles: low-angle, high-angle, eye-level, dutch or canted Sound: diegetic and non-diegetic Lighting: low-key, high-key, neutral, bottom/side, front/rear Camera Movement: pan, tilt, zoom, dolly
Editing Techniques	 cut, fade, dissolve, cross-cutting, flashback, eye-line match, mise-en-scene
Film Making	 Setting Story Sound Colour Character Camera
<u>Textbooks:</u> McGraw Hill Connect: Film Art: An Introduction Important Note: Refer to the presentations and resources on Canvas for all included material, as well as all the	

Cd 15 0 Exit Tickets, homework, and tasks on MS Teams.

Text Structure	 Identifying and analyzing different text structures (compare and contrast/ problem and solution/cause and effect/ chronological/ sequence)
Figurative Devices and Sensory details	 Figurative Vs. Literal Language (Idioms) Figurative Devices Oxymoron
Descriptive Writing	 Essay organization Describing a scene/situation Using figurative language in descriptions

Tickets, homework, and tasks on MS Teams.



Grade 9 – DRAMA

Lessons	Key Vocabulary	
Introduction to classic drama pioneers: William Shakespeare's Biography (Handbook pages 39 to 41)		
Chapter 3: <u>Technical Theatre</u> Stage Crews' Safety Tips.	 Batten Cue Flat Platform 	Property or PropSetThrow
 Chapter 4: <u>Musical Theatre</u> Introduction to Musical Theatre Business of the play Play genres 	 Musical Theatre Musicals Ballet Opera 	FarceTragedyComedyDrama
Resources: • MS TEAMS • Canvas	I	

Drama Handbook •

Important Note:

Refer to the presentations and resources on Canvas for all included material, as well as all the Exit Tickets, homework, and tasks on MS Teams.

Grade 9 – JOURNALISM & MASS MEDIA

Chapter	Pages	Key Vocabulary	
Writing Features	Mass Media and Journalism Handbook pages 4 to 9	feature, sidebar, news peg, profile, hook, focusing, structure, persona	
Roles and Specialities of Journalism	Mass Media and Journalism Handbook pages 10 & 11	weekly newspaper, daily newspaper, verify, credibility, objectivity, first amendment, commentary , public journalism	
Interviewing	Mass Media and Journalism Handbook pages 6 & 7	primary and secondary resource, rapport , news cue, 5ws and 1 H , conference .	
Photojournalism	Mass Media and Journalism Handbook page 22	photojournalism, composition ,lens , aperture, shutter.	
Column writing	Mass Media and Journalism Handbook pages 25 to 27	column, syndicated, review , jargon.	
Advertising	Mass Media and Journalism Handbook pages 28 to 33	slogan, logo, tool line copyright , advertising appeal.	

Note: Refer to the Journalism and Mass Media Hand-book with all the practice and exercises we did on the vocabulary and/or chapter. Additional resources are provided on MS Teams and Canvas.



<u>Grade 9 – Visual Arts & Design</u>

Unit	Lesson	Resources
Unit 1	Element of Arts: Perspective	Canvas Site > Visual Arts _G9&10 Boys _S2> Perspective
Unit 2	Principle of Design: Rhythm, patterns and movement	Canvas Site > Visual Arts _G9&10 Boys _S2 > Principle of Design

Note:

Students are requested to refer to their Canvas site and MS Teams site, online ebook, presentations, videos as well as revise all related content: classwork, worksheets and exit tickets.

Written Assessment:

Memorize all the information in <u>Element of Art: Perspective</u> and <u>Principle of Design: Rhythm,</u> <u>Pattern and Movement.</u>


Practical Assessment:

Two-point perspective drawing

Create a perspective drawing, two point perspective Letters in different positions.

- Your drawing should include the following:
 - Vanishing points
 - Orthogonal lines (construction lines)
 - Horizon Line
 - Outlined letters with a thin black marker or black pen and make a space between each letter
 - Depth (use <u>1.5 cm</u>)
 - Coloring the word with one color and its' value:
 - The Word with one color, and the <u>Depth</u> with the light shade of the chosen color.
 - For example: The Word with Red color, and the Depth with Light Red

Practice on your name.





Grade 9 – FORENSIC SCIENCE

Chapter	Lesson	Canvas Module
4	A Study of Fibers and Textiles	
6	Fingerprints	All Related Modules of Canvas
7	DNA Profiling	
Worksheets	All <u>Related</u> worksheets on Classkick	
PowerPoint presentation	bint presentation All PowerPoint presentations attached on Canvas	

Grade 9 – NUTRITION & HEALTH

Book Sections for Reference	Title	Canvas Modules
1.2	The Nutrients	1. Nutrients
1.6	Key Nutrition Concepts	(Ref. 1.2 to 1.6)
3.5	Food Guides for Dietary planning	3. Food Labels-Diets
3.7	Food and Dietary Supplement Labels	(Ref. 3.5 to 3.7)
13.2	Evaluating Health using BMI & Body Composition	13. BMI -BMR-TDEE
13.3	Energy Intake and Expenditure	(Ref. 13.2 to 13.3)
Lab	• Eggs	Lab: Introduction to Eggs
Study all related notes in copybook, worksheets, answer keys, and uploaded presentations on canvas.		

Grade 9 – CODING

From TechnoPython AI on Canvas:

Techno Python Al

- TechnoPythonAl_Session2(A4 and A5)
- TechnoPythonAl_Session2(A5and A6)
- TechnoPythonAI_Session2 (A6 and A7)
- TechnoPythonAl_Session3 (A8)
- TechnoPythonAI_Session3 (A9)
- TechnoPythonAI_Session4 (A10 and A11)

E-safety (Digital Citizenship):

- Social Media and How You Feel
- **Note**: All the worksheets, drop quizzes, exit tickets, and the content uploaded on Canvas and Teams related to the above-mentioned topics are included.



Grade 9 – DIGITAL DESIGN

From Powerpoint/pdf available on Canvas:

(Theoretical & Practical)

Techno CAD

- Basics of 3D Modeling
- Learning to Scribble and Building a Structure
- Modeling (Conceptual and Graphical modeling)
- Modeling (Physical, CAD, Rapid prototyping)
- 3D Printing Design Specifications
- Creating Custom Molds for Casting
- Creating a Flood Prevention Barrier
- <u>Note</u>: All the worksheets, Drop quizzes, Exit tickets, and the content uploaded on Canvas and Teams related to the above-mentioned topics are included.

Grade 9 – GRAPHIC DESIGN

Practical Exam:

From "TechnoPhotoshop CS5 e-book ":

Session 1: Text Options

• Assignment 1: Explode and speed text effect

Session 2: Media Design

• Assignment 3: Create a book cover in Photoshop

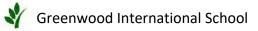
Session 4: Desktop Themes

Assignment 9: Desktop wallpaper

Theoretical:

From "Powerpoint/pdf available on Canvas":

- Introduction to Photoshop Part 2
- Examining Property Protection Issues
- Protecting Online Reputations
- <u>Note</u>: All the worksheets, Drop quizzes, Exit tickets, and the content uploaded on Canvas and Teams related to the above-mentioned topics are included.



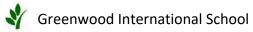
<u>Grade 9 - ISLAMIC</u>	التربية الإسلامية			
الصفحات	اسم الدرس	الرقم	المجال	
72 – 64	سورة الواقعة من 1- 26	- 1		
83 - 74	الواقعة من 27 - 56	- 2	الوحي الإلهي	
110 -102	المنهج النبوي في تربية الجيل	- 1	قيم الإسلام وآدابه	
56 – 67 - 56	الحكم الشرعي	- 1	أحكام الإسلام ومقاصدها	
51 – 44	الإمام مسلم	- 1	السيرة النبوية والشخصيات	

ملاحظة : المراجعة من الكتاب والدفتر ومنصة ألف

<u>Grade 9 – ISLAMIC B</u>

Lesson	Pages	Note	
1- Surah al Waqi'ah, 2756 Divine Revelation	30 to 42		
2- No To Suicide	60 to 73	All the work done on Teams' notebook, Assignments, Canvas	
3- The Prophet's Method of Educating a Generation	76 to 90		
4- Surah al Waqi'ah, 5774 Divine Revelation	94 to 110	and Textbook	
5- Rules of Raa	112 to 124		

<u>Grade 9 – ARABIC A</u>			اللغة العربية		
سيكون الاختبار في نصوص خارجية تطبّق عليها النواتج والمهارات المدروسة في الدّروس الآتية:					
الصفحات	اسم الدرس	الرقم	الموضوع		
ص67	"رحلة ابن بطوطة إلى الصين "كتاب الجزء الثاني	1			
ص47	نص شعري " أغنية حب للكلمات "	2	القراءة والنصوص		
ص156	الأفعال التي تنصب مفعولين ليس أصلهما المبتدأ والخبر	1			
ص163	التوكيد	2	القواعد		
ص195	الاستعارة بنوعيها	1	البلاغة		
	كتابة قصة قصيرة مستوفياً عناصرها مع مراعاة السلامة اللغوية.	1	الكتابة		
مراعاة المهارات النحوية والبلاغية السابق دراستها. (اسم الفاعل + اسم المفعول) - (التشبيه)		ملاحظات			



Grade 9 - ARABIC B

سيكون الاختبار في نصوص من الكتاب أو نصوص خارجيّة تطبّق عليها النواتج والمهارات المدروسة في الدّروس الآتية:					
الصفحات	اسم الدرس	الرقم	الموضوع		
جميع صفحات الدرس All the pages	مذكرات قارئ	1	القراءة والنصوص		
	مذكرات حيوان	2			
	الفاعل	1	القواعد		
	المفعول به	2			
	التشبيه وأنواعه	1	البلاغة		
	الطباق	2			
	كتابة مذكرات	1	الكتابة		
All the work done in the text ,note , ppt. and worksheet		ملاحظات			